Installation and Maintenance Manual



Introduction

Using only the highest quality components, the Edge Series LED Light Fixture is designed for industrial applications where reliability and performance are critical as the bulb maintenance is difficult or impossible, not to mention the high cost.

Every component of the Edge Series LED Light Fixture has been carefully engineered to provide the most reliable performance and bring across many benefits of utilizing solid state lighting technology in industrial applications.

Edge Series LED Light Fixture is rated IP66, suitable for both indoor and outdoor use.

Product Features:

- Multiple choice of optical lenses
- Patented thermal management allows -30°C to 60°C ambient working temperature
- · System light efficacy 160~165 lm/W
- · 5 years warranty, up to 150,000 hours long life
- · Easy installation and maintenance

Warning

To avoid the risk of fire, explosion, or electric shock, this product should be installed, inspected, and maintained by a qualified electrician only, in accordance with all applicable electrical codes.

To avoid electric shock:

- -- Be certain electrical power is OFF before and during installation and maintenance.
- -- Luminaire must be connected to a wiring system with an equipment-grounding conductor.
- -- Make sure the supply voltage is the same as the rated luminaire voltage.
- -- Do not operate in ambient temperatures above those indicated on the luminaire nameplate.
- -- Avoid to use in environments containing sulfur, chlorine, or other halides, methyl acetate or ethyl acetate, cyanoacrylates, glycol ethers, formaldehyde or butadiene.

Installation

For high performance and long term reliability, the light should be installed in free air.

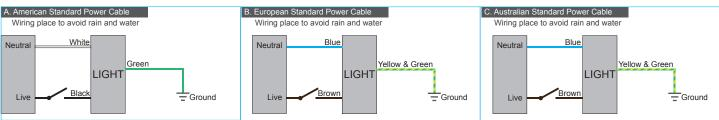
A. AYBM Bracket Mount

- 1. Tighten the NUT attached to the hanging ring to ensure the hanging ring is securely connected to the light fixture.
- 2. Hang the ring to the field supplied by the mounting hook or chain.
- 3. Wiring.(Connect supply wires to luminaire wire leads per the wiring diagram using methods that comply with all applicable codes.)



Wiring

- 1. Connect supply wires to luminaire wire leads per the wiring diagram using methods that comply with all applicable codes.
- 2. Turn power on.



Specification

AC Voltage	100~277V/200~480V	Power Frequency	50/60Hz
Working Temp.	-30~+60°C	Working Humidity	15%~90%RH
Storing Temp.	-40~+80°C	IP Rating	IP66

Installation and Maintenance Manual



Introduction

Using only the highest quality components, the Edge Series LED Light Fixture is designed for industrial applications where reliability and performance are critical as the bulb maintenance is difficult or impossible, not to mention the high cost.

Every component of the Edge Series LED Light Fixture has been carefully engineered to provide the most reliable performance and bring across many benefits of utilizing solid state lighting technology in industrial applications.

Edge Series LED Light Fixture is rated IP66, suitable for both indoor and outdoor use.

Product Features:

- Multiple choice of optical lenses
- Patented thermal management allows -30°C to 60°C ambient working temperature
- · System light efficacy 160~165 lm/W
- · 5 years warranty, up to 150,000 hours long life
- Easy installation and maintenance

Warning

To avoid the risk of fire, explosion, or electric shock, this product should be installed, inspected, and maintained by a qualified electrician only, in accordance with all applicable electrical codes.

To avoid electric shock:

- -- Be certain electrical power is OFF before and during installation and maintenance.
- -- Luminaire must be connected to a wiring system with an equipment-grounding conductor.
- -- Make sure the supply voltage is the same as the rated luminaire voltage.
- -- Do not operate in ambient temperatures above those indicated on the luminaire nameplate.
- -- Avoid to use in environments containing sulfur, chlorine, or other halides, methyl acetate or ethyl acetate, cyanoacrylates, glycol ethers, formaldehyde or butadiene.

Installation

For high performance and long term reliability, the light should be installed in free air.

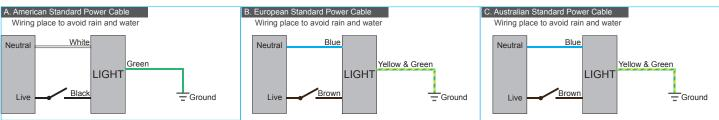
A. AYBM Bracket Mount

- 1. Tighten the NUT attached to the hanging ring to ensure the hanging ring is securely connected to the light fixture.
- 2. Hang the ring to the field supplied by the mounting hook or chain.
- 3. Wiring.(Connect supply wires to luminaire wire leads per the wiring diagram using methods that comply with all applicable codes.)



Wiring

- 1. Connect supply wires to luminaire wire leads per the wiring diagram using methods that comply with all applicable codes.
- 2. Turn power on.



Specification

AC Voltage	100~277V/200~480V	Power Frequency	50/60Hz
Working Temp.	-30~+60°C	Working Humidity	15%~90%RH
Storing Temp.	-40~+80°C	IP Rating	IP66

Installation and Maintenance Manual



Introduction

Using only the highest quality components, the Edge Series LED Light Fixture is designed for industrial applications where reliability and performance are critical as the bulb maintenance is difficult or impossible, not to mention the high cost.

Every component of the Edge Series LED Light Fixture has been carefully engineered to provide the most reliable performance and bring across many benefits of utilizing solid state lighting technology in industrial applications.

Edge Series LED Light Fixture is rated IP66, suitable for both indoor and outdoor use.

Product Features:

- Multiple choice of optical lenses
- Patented thermal management allows -30°C to 60°C ambient working temperature
- · System light efficacy 160~165 lm/W
- · 5 years warranty, up to 150,000 hours long life
- · Easy installation and maintenance

Warning

To avoid the risk of fire, explosion, or electric shock, this product should be installed, inspected, and maintained by a qualified electrician only, in accordance with all applicable electrical codes.

To avoid electric shock:

- -- Be certain electrical power is OFF before and during installation and maintenance.
- -- Luminaire must be connected to a wiring system with an equipment-grounding conductor.
- -- Make sure the supply voltage is the same as the rated luminaire voltage.
- -- Do not operate in ambient temperatures above those indicated on the luminaire nameplate.
- -- Avoid to use in environments containing sulfur, chlorine, or other halides, methyl acetate or ethyl acetate, cyanoacrylates, glycol ethers, formaldehyde or butadiene.

Installation

For high performance and long term reliability, the light should be installed in free air.

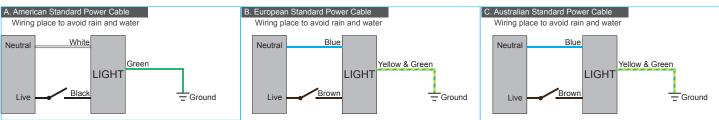
A. AYBM Bracket Mount

- 1. Tighten the NUT attached to the hanging ring to ensure the hanging ring is securely connected to the light fixture.
- 2. Hang the ring to the field supplied by the mounting hook or chain.
- 3. Wiring.(Connect supply wires to luminaire wire leads per the wiring diagram using methods that comply with all applicable codes.)



Wiring

- 1. Connect supply wires to luminaire wire leads per the wiring diagram using methods that comply with all applicable codes.
- 2. Turn power on.



Specification

AC Valtage	400 277\//200 400\/	Dawar Francisco	E0/6011=
AC Voltage	100~277V/200~480V	Power Frequency	50/60Hz
Working Temp.	-30~+60°C	Working Humidity	15%~90%RH
Storing Temp.	-40~+80°C	IP Rating	IP66

Installation and Maintenance Manual



Introduction

Using only the highest quality components, the Edge Series LED Light Fixture is designed for industrial applications where reliability and performance are critical as the bulb maintenance is difficult or impossible, not to mention the high cost.

Every component of the Edge Series LED Light Fixture has been carefully engineered to provide the most reliable performance and bring across many benefits of utilizing solid state lighting technology in industrial applications.

Edge Series LED Light Fixture is rated IP66, suitable for both indoor and outdoor use.

Product Features:

- Multiple choice of optical lenses
- Patented thermal management allows -30°C to 60°C ambient working temperature
- · System light efficacy 160~165 lm/W
- · 5 years warranty, up to 150,000 hours long life
- Easy installation and maintenance

Warning

To avoid the risk of fire, explosion, or electric shock, this product should be installed, inspected, and maintained by a qualified electrician only, in accordance with all applicable electrical codes.

To avoid electric shock:

- -- Be certain electrical power is OFF before and during installation and maintenance.
- -- Luminaire must be connected to a wiring system with an equipment-grounding conductor.
- -- Make sure the supply voltage is the same as the rated luminaire voltage.
- -- Do not operate in ambient temperatures above those indicated on the luminaire nameplate.
- -- Avoid to use in environments containing sulfur, chlorine, or other halides, methyl acetate or ethyl acetate, cyanoacrylates, glycol ethers, formaldehyde or butadiene.

Installation

For high performance and long term reliability, the light should be installed in free air.

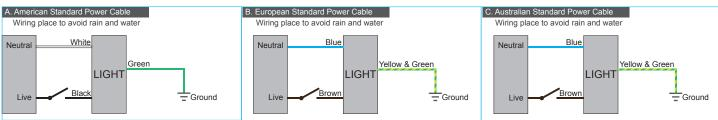
A. 180° Universal Bracket 120~300W

- 1. Tighten the NUT attached to the hanging ring to ensure the hanging ring is securely connected to the light fixture.
- 2. Hang the ring to the field supplied by the mounting hook or chain.
- 3. Wiring.(Connect supply wires to luminaire wire leads per the wiring diagram using methods that comply with all applicable codes.)



Wiring

- 1. Connect supply wires to luminaire wire leads per the wiring diagram using methods that comply with all applicable codes.
- 2. Turn power on.



Specification

AC Voltage	100~277V/200~480V	Power Frequency	50/60Hz
Working Temp.	-30~+60°C	Working Humidity	15%~90%RH
Storing Temp.	-40~+80°C	IP Rating	IP66

Installation and Maintenance Manual



Introduction

Using only the highest quality components, the Edge Series LED Light Fixture is designed for industrial applications where reliability and performance are critical as the bulb maintenance is difficult or impossible, not to mention the high cost.

Every component of the Edge Series LED Light Fixture has been carefully engineered to provide the most reliable performance and bring across many benefits of utilizing solid state lighting technology in industrial applications.

Edge Series LED Light Fixture is rated IP66, suitable for both indoor and outdoor use.

Product Features:

- Multiple choice of optical lenses
- Patented thermal management allows -30°C to 60°C ambient working temperature
- · System light efficacy 160~165 lm/W
- · 5 years warranty, up to 150,000 hours long life
- Easy installation and maintenance

Warning

To avoid the risk of fire, explosion, or electric shock, this product should be installed, inspected, and maintained by a qualified electrician only, in accordance with all applicable electrical codes.

To avoid electric shock:

- -- Be certain electrical power is OFF before and during installation and maintenance.
- -- Luminaire must be connected to a wiring system with an equipment-grounding conductor.
- -- Make sure the supply voltage is the same as the rated luminaire voltage.
- -- Do not operate in ambient temperatures above those indicated on the luminaire nameplate.
- -- Avoid to use in environments containing sulfur, chlorine, or other halides, methyl acetate or ethyl acetate, cyanoacrylates, glycol ethers, formaldehyde or butadiene.

Installation

For high performance and long term reliability, the light should be installed in free air.

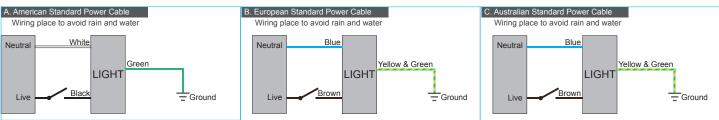
A. 180° Universal Bracket 400~600W

- 1. Tighten the NUT attached to the hanging ring to ensure the hanging ring is securely connected to the light fixture.
- 2. Hang the ring to the field supplied by the mounting hook or chain.
- 3. Wiring.(Connect supply wires to luminaire wire leads per the wiring diagram using methods that comply with all applicable codes.)



Wiring

- 1. Connect supply wires to luminaire wire leads per the wiring diagram using methods that comply with all applicable codes.
- 2. Turn power on.



Specification

AC Voltage	100~277V/200~480V	Power Frequency	50/60Hz
Working Temp.	-30~+60°C	Working Humidity	15%~90%RH
Storing Temp.	-40~+80°C	IP Rating	IP66

Installation and Maintenance Manual



Introduction

Using only the highest quality components, the Edge Series LED Light Fixture is designed for industrial applications where reliability and performance are critical as the bulb maintenance is difficult or impossible, not to mention the high cost.

Every component of the Edge Series LED Light Fixture has been carefully engineered to provide the most reliable performance and bring across many benefits of utilizing solid state lighting technology in industrial applications.

Edge Series LED Light Fixture is rated IP66, suitable for both indoor and outdoor use.

Product Features:

- Multiple choice of optical lenses
- Patented thermal management allows -30°C to 60°C ambient working temperature
- · System light efficacy 160~165 lm/W
- · 5 years warranty, up to 150,000 hours long life
- · Easy installation and maintenance

Warning

To avoid the risk of fire, explosion, or electric shock, this product should be installed, inspected, and maintained by a qualified electrician only, in accordance with all applicable electrical codes.

To avoid electric shock:

- -- Be certain electrical power is OFF before and during installation and maintenance.
- -- Luminaire must be connected to a wiring system with an equipment-grounding conductor.
- -- Make sure the supply voltage is the same as the rated luminaire voltage.
- -- Do not operate in ambient temperatures above those indicated on the luminaire nameplate.
- -- Avoid to use in environments containing sulfur, chlorine, or other halides, methyl acetate or ethyl acetate, cyanoacrylates, glycol ethers, formaldehyde or butadiene.

Installation

For high performance and long term reliability, the light should be installed in free air.

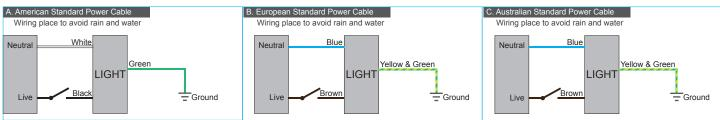
A. 180° Universal Bracket 800~1200W

- 1. Tighten the NUT attached to the hanging ring to ensure the hanging ring is securely connected to the light fixture.
- 2. Hang the ring to the field supplied by the mounting hook or chain.
- 3. Wiring.(Connect supply wires to luminaire wire leads per the wiring diagram using methods that comply with all applicable codes.)



Wiring

- 1. Connect supply wires to luminaire wire leads per the wiring diagram using methods that comply with all applicable codes.
- 2. Turn power on.



Specification

AC Valtage	400 277\//200 400\/	Dawar Francisco	E0/6011=
AC Voltage	100~277V/200~480V	Power Frequency	50/60Hz
Working Temp.	-30~+60°C	Working Humidity	15%~90%RH
Storing Temp.	-40~+80°C	IP Rating	IP66

Installation and Maintenance Manual

Introduction

Using only the highest quality components, the Edge Series LED Light Fixture is designed for industrial applications where reliability and performance are critical as the bulb maintenance is difficult or impossible, not to mention the high cost.

Every component of the Edge Series LED Light Fixture has been carefully engineered to provide the most reliable performance and bring across many benefits of utilizing solid state lighting technology in industrial applications.

Edge Series LED Light Fixture is rated IP66, suitable for both indoor and outdoor use.

Product Features:

- Multiple choice of optical lenses
- Patented thermal management allows -30°C to 60°C ambient working temperature
- · System light efficacy 160~165 lm/W
- · 5 years warranty, up to 150,000 hours long life
- · Easy installation and maintenance

Warning

To avoid the risk of fire, explosion, or electric shock, this product should be installed, inspected, and maintained by a qualified electrician only, in accordance with all applicable electrical codes.

To avoid electric shock:

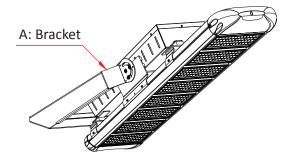
- -- Be certain electrical power is OFF before and during installation and maintenance.
- -- Luminaire must be connected to a wiring system with an equipment-grounding conductor.
- -- Make sure the supply voltage is the same as the rated luminaire voltage.
- -- Do not operate in ambient temperatures above those indicated on the luminaire nameplate.
- -- Avoid to use in environments containing sulfur, chlorine, or other halides, methyl acetate or ethyl acetate, cyanoacrylates, glycol ethers, formaldehyde or butadiene.

Installation

For high performance and long term reliability, the light should be installed in free air.

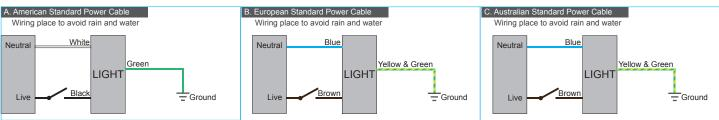
A. AYBM Bracket Mount

- 1. Tighten the NUT attached to the hanging ring to ensure the hanging ring is securely connected to the light fixture.
- 2. Hang the ring to the field supplied by the mounting hook or chain.
- 3. Wiring.(Connect supply wires to luminaire wire leads per the wiring diagram using methods that comply with all applicable codes.)



Wiring

- 1. Connect supply wires to luminaire wire leads per the wiring diagram using methods that comply with all applicable codes.
- 2. Turn power on.



Specification

AC Voltage	100~277V/200~480V	Power Frequency	50/60Hz
Working Temp.	-30~+60°C	Working Humidity	15%~90%RH
Storing Temp.	-40~+80°C	IP Rating	IP66

Installation and Maintenance Manual

Introduction

Using only the highest quality components, the Edge Series LED Light Fixture is designed for industrial applications where reliability and performance are critical as the bulb maintenance is difficult or impossible, not to mention the high cost.

Every component of the Edge Series LED Light Fixture has been carefully engineered to provide the most reliable performance and bring across many benefits of utilizing solid state lighting technology in industrial applications.

Edge Series LED Light Fixture is rated IP66, suitable for both indoor and outdoor use.

Product Features:

- Multiple choice of optical lenses
- Patented thermal management allows -30°C to 60°C ambient working temperature
- · System light efficacy 160~165 lm/W
- · 5 years warranty, up to 150,000 hours long life
- · Easy installation and maintenance

Warning

To avoid the risk of fire, explosion, or electric shock, this product should be installed, inspected, and maintained by a qualified electrician only, in accordance with all applicable electrical codes.

To avoid electric shock:

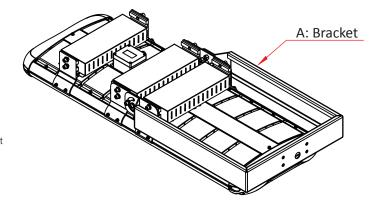
- -- Be certain electrical power is OFF before and during installation and maintenance.
- -- Luminaire must be connected to a wiring system with an equipment-grounding conductor.
- -- Make sure the supply voltage is the same as the rated luminaire voltage.
- -- Do not operate in ambient temperatures above those indicated on the luminaire nameplate.
- -- Avoid to use in environments containing sulfur, chlorine, or other halides, methyl acetate or ethyl acetate, cyanoacrylates, glycol ethers, formaldehyde or butadiene.

Installation

For high performance and long term reliability, the light should be installed in free air.

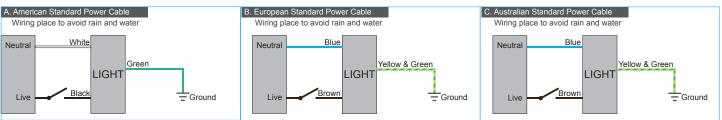
A. 360° AYMB Bracket Mount

- 1. Tighten the NUT attached to the hanging ring to ensure the hanging ring is securely connected to the light fixture.
- 2. Hang the ring to the field supplied by the mounting hook or chain.
- 3. Wiring.(Connect supply wires to luminaire wire leads per the wiring diagram using methods that comply with all applicable codes.)



Wiring

- 1. Connect supply wires to luminaire wire leads per the wiring diagram using methods that comply with all applicable codes.
- 2. Turn power on.



Specification

AC Voltage	100~277V/200~480V	Power Frequency	50/60Hz
Working Temp.	-30~+60°C	Working Humidity	15%~90%RH
Storing Temp.	-40~+80°C	IP Rating	IP66

Installation and Maintenance Manual

Introduction

Using only the highest quality components, the Edge Series LED Light Fixture is designed for industrial applications where reliability and performance are critical as the bulb maintenance is difficult or impossible, not to mention the high cost.

Every component of the Edge Series LED Light Fixture has been carefully engineered to provide the most reliable performance and bring across many benefits of utilizing solid state lighting technology in industrial applications.

Edge Series LED Light Fixture is rated IP66, suitable for both indoor and outdoor use.

Product Features:

- Multiple choice of optical lenses
- Patented thermal management allows -30°C to 60°C ambient working temperature
- · System light efficacy 160~165 lm/W
- · 5 years warranty, up to 150,000 hours long life
- · Easy installation and maintenance

Warning

To avoid the risk of fire, explosion, or electric shock, this product should be installed, inspected, and maintained by a qualified electrician only, in accordance with all applicable electrical codes.

To avoid electric shock:

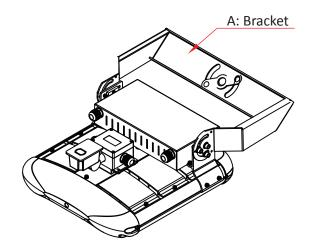
- -- Be certain electrical power is OFF before and during installation and maintenance.
- -- Luminaire must be connected to a wiring system with an equipment-grounding conductor.
- -- Make sure the supply voltage is the same as the rated luminaire voltage.
- -- Do not operate in ambient temperatures above those indicated on the luminaire nameplate.
- -- Avoid to use in environments containing sulfur, chlorine, or other halides, methyl acetate or ethyl acetate, cyanoacrylates, glycol ethers, formaldehyde or butadiene.

Installation

For high performance and long term reliability, the light should be installed in free air.

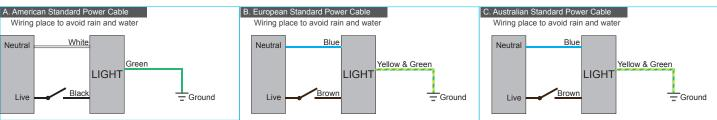
A. AYBM Bracket Mount

- 1. Tighten the NUT attached to the hanging ring to ensure the hanging ring is securely connected to the light fixture.
- 2. Hang the ring to the field supplied by the mounting hook or chain.
- 3. Wiring.(Connect supply wires to luminaire wire leads per the wiring diagram using methods that comply with all applicable codes.)



Wiring

- 1. Connect supply wires to luminaire wire leads per the wiring diagram using methods that comply with all applicable codes.
- 2. Turn power on.



Specification

AC Voltage	100~277V/200~480V	Power Frequency	50/60Hz
Working Temp.	-30~+60°C	Working Humidity	15%~90%RH
Storing Temp.	-40~+80°C	IP Rating	IP66

Installation and Maintenance Manual

Introduction

Using only the highest quality components, the Edge Series LED Light Fixture is designed for industrial applications where reliability and performance are critical as the bulb maintenance is difficult or impossible, not to mention the high cost.

Every component of the Edge Series LED Light Fixture has been carefully engineered to provide the most reliable performance and bring across many benefits of utilizing solid state lighting technology in industrial applications.

Edge Series LED Light Fixture is rated IP66, suitable for both indoor and outdoor use.

Product Features:

- Multiple choice of optical lenses
- Patented thermal management allows -30°C to 60°C ambient working temperature
- · System light efficacy 160~165 lm/W
- · 5 years warranty, up to 150,000 hours long life
- · Easy installation and maintenance

Warning

To avoid the risk of fire, explosion, or electric shock, this product should be installed, inspected, and maintained by a qualified electrician only, in accordance with all applicable electrical codes.

To avoid electric shock:

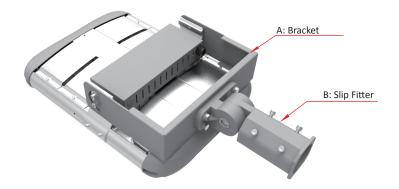
- -- Be certain electrical power is OFF before and during installation and maintenance.
- -- Luminaire must be connected to a wiring system with an equipment-grounding conductor.
- -- Make sure the supply voltage is the same as the rated luminaire voltage.
- -- Do not operate in ambient temperatures above those indicated on the luminaire nameplate.
- -- Avoid to use in environments containing sulfur, chlorine, or other halides, methyl acetate or ethyl acetate, cyanoacrylates, glycol ethers, formaldehyde or butadiene.

Installation

For high performance and long term reliability, the light should be installed in free air.

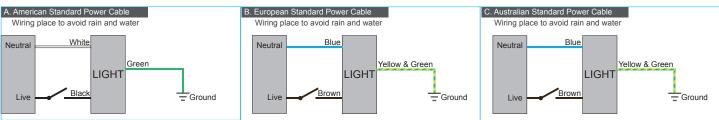
A. Slip Fitter Mount

- 1. Fix the Slip Fitter(B) to Bracket(A) with Bolts(D).
- 2. Mount The lighting fixture to Lighting Pole(C) with Bolts(E).
- 3. Wiring.(Connect supply wires to luminaire wire leads per the wiring diagram using methods that comply with all applicable codes.)



Wiring

- 1. Connect supply wires to luminaire wire leads per the wiring diagram using methods that comply with all applicable codes.
- 2. Turn power on.



Specification

AC Voltage	100~277V/200~480V	Power Frequency	50/60Hz
Working Temp.	-30~+60°C	Working Humidity	15%~90%RH
Storing Temp.	-40~+80°C	IP Rating	IP66

Installation and Maintenance Manual

Introduction

Using only the highest quality components, the Edge Series LED Light Fixture is designed for industrial applications where reliability and performance are critical as the bulb maintenance is difficult or impossible, not to mention the high cost.

Every component of the Edge Series LED Light Fixture has been carefully engineered to provide the most reliable performance and bring across many benefits of utilizing solid state lighting technology in industrial applications.

Edge Series LED Light Fixture is rated IP66, suitable for both indoor and outdoor use.

Product Features:

- Multiple choice of optical lenses
- Patented thermal management allows -30°C to 60°C ambient working temperature
- · System light efficacy 160~165 lm/W
- · 5 years warranty, up to 150,000 hours long life
- · Easy installation and maintenance

Warning

To avoid the risk of fire, explosion, or electric shock, this product should be installed, inspected, and maintained by a qualified electrician only, in accordance with all applicable electrical codes.

To avoid electric shock:

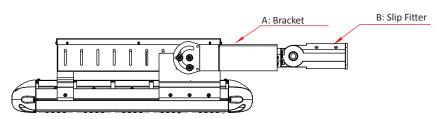
- -- Be certain electrical power is OFF before and during installation and maintenance.
- -- Luminaire must be connected to a wiring system with an equipment-grounding conductor.
- -- Make sure the supply voltage is the same as the rated luminaire voltage.
- -- Do not operate in ambient temperatures above those indicated on the luminaire nameplate.
- -- Avoid to use in environments containing sulfur, chlorine, or other halides, methyl acetate or ethyl acetate, cyanoacrylates, glycol ethers, formaldehyde or butadiene.

Installation

For high performance and long term reliability, the light should be installed in free air.

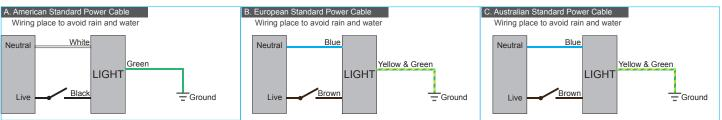
A. Slip Fitter Mount

- 1. Fix the Slip Fitter(B) to Bracket(A) with Bolts(D).
- 2. Mount The lighting fixture to Lighting Pole(C) with Bolts(E).
- 3. Wiring.(Connect supply wires to luminaire wire leads per the wiring diagram using methods that comply with all applicable codes.)



Wiring

- 1. Connect supply wires to luminaire wire leads per the wiring diagram using methods that comply with all applicable codes.
- 2. Turn power on.



Specification

AC Voltage	100~277V/200~480V	Power Frequency	50/60Hz
Working Temp.	-30~+60°C	Working Humidity	15%~90%RH
Storing Temp.	-40~+80°C	IP Rating	IP66

Installation and Maintenance Manual



Introduction

Using only the highest quality components, the Edge Series LED Light Fixture is designed for industrial applications where reliability and performance are critical as the bulb maintenance is difficult or impossible, not to mention the high cost.

Every component of the Edge Series LED Light Fixture has been carefully engineered to provide the most reliable performance and bring across many benefits of utilizing solid state lighting technology in industrial applications.

Edge Series LED Light Fixture is rated IP66, suitable for both indoor and outdoor use.

Product Features:

- Multiple choice of optical lenses
- · Patented thermal management allows -30°C to 60°C ambient working temperature
- · System light efficacy 160~165 lm/W
- · 5 years warranty, up to 150,000 hours long life
- Easy installation and maintenance

Warning

To avoid the risk of fire, explosion, or electric shock, this product should be installed, inspected, and maintained by a qualified electrician only, in accordance with all applicable electrical codes.

To avoid electric shock:

- -- Be certain electrical power is OFF before and during installation and maintenance.
- -- Luminaire must be connected to a wiring system with an equipment-grounding conductor.
- -- Make sure the supply voltage is the same as the rated luminaire voltage.
- -- Do not operate in ambient temperatures above those indicated on the luminaire nameplate.
- -- Avoid to use in environments containing sulfur, chlorine, or other halides, methyl acetate or ethyl acetate, cyanoacrylates, glycol ethers, formaldehyde or butadiene.

Installation

For high performance and long term reliability, the light should be installed in free air.

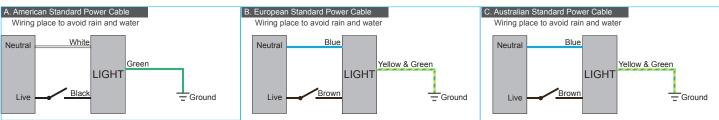
A. AYBM Bracket Mount

- 1. Tighten the NUT attached to the hanging ring to ensure the hanging ring is securely connected to the light fixture.
- 2. Hang the ring to the field supplied by the mounting hook or chain.
- 3. Wiring.(Connect supply wires to luminaire wire leads per the wiring diagram using methods that comply with all applicable codes.)



Wiring

- 1. Connect supply wires to luminaire wire leads per the wiring diagram using methods that comply with all applicable codes.
- 2. Turn power on.



Specification

AC Voltage	100~277V/200~480V	Power Frequency	50/60Hz
Working Temp.	-30~+60°C	Working Humidity	15%~90%RH
Storing Temp.	-40~+80°C	IP Rating	IP66

Installation and Maintenance Manual



Introduction

Using only the highest quality components, the Edge Series LED Light Fixture is designed for industrial applications where reliability and performance are critical as the bulb maintenance is difficult or impossible, not to mention the high cost.

Every component of the Edge Series LED Light Fixture has been carefully engineered to provide the most reliable performance and bring across many benefits of utilizing solid state lighting technology in industrial applications.

Edge Series LED Light Fixture is rated IP66, suitable for both indoor and outdoor use.

Product Features:

- Multiple choice of optical lenses
- Patented thermal management allows -30°C to 60°C ambient working temperature
- · System light efficacy 160~165 lm/W
- · 5 years warranty, up to 150,000 hours long life
- · Easy installation and maintenance

Warning

To avoid the risk of fire, explosion, or electric shock, this product should be installed, inspected, and maintained by a qualified electrician only, in accordance with all applicable electrical codes.

To avoid electric shock:

- -- Be certain electrical power is OFF before and during installation and maintenance.
- -- Luminaire must be connected to a wiring system with an equipment-grounding conductor.
- -- Make sure the supply voltage is the same as the rated luminaire voltage.
- -- Do not operate in ambient temperatures above those indicated on the luminaire nameplate.
- -- Avoid to use in environments containing sulfur, chlorine, or other halides, methyl acetate or ethyl acetate, cyanoacrylates, glycol ethers, formaldehyde or butadiene.

Installation

For high performance and long term reliability, the light should be installed in free air.

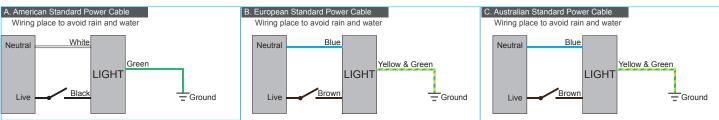
A. AYBM Bracket Mount

- 1. Tighten the NUT attached to the hanging ring to ensure the hanging ring is securely connected to the light fixture.
- 2. Hang the ring to the field supplied by the mounting hook or chain.
- 3. Wiring.(Connect supply wires to luminaire wire leads per the wiring diagram using methods that comply with all applicable codes.)



Wiring

- 1. Connect supply wires to luminaire wire leads per the wiring diagram using methods that comply with all applicable codes.
- 2. Turn power on.



Specification

AC Voltage	100~277V/200~480V	Power Frequency	50/60Hz
Working Temp.	-30~+60°C	Working Humidity	15%~90%RH
Storing Temp.	-40~+80°C	IP Rating	IP66

Installation and Maintenance Manual

Introduction

Using only the highest quality components, the Edge Series LED Light Fixture is designed for industrial applications where reliability and performance are critical as the bulb maintenance is difficult or impossible, not to mention the high cost.

Every component of the Edge Series LED Light Fixture has been carefully engineered to provide the most reliable performance and bring across many benefits of utilizing solid state lighting technology in industrial applications.

Edge Series LED Light Fixture is rated IP66, suitable for both indoor and outdoor use.

Product Features:

- Multiple choice of optical lenses
- Patented thermal management allows -30°C to 60°C ambient working temperature
- · System light efficacy 160~165 lm/W
- · 5 years warranty, up to 150,000 hours long life
- Easy installation and maintenance

Warning

To avoid the risk of fire, explosion, or electric shock, this product should be installed, inspected, and maintained by a qualified electrician only, in accordance with all applicable electrical codes.

To avoid electric shock:

- -- Be certain electrical power is OFF before and during installation and maintenance.
- -- Luminaire must be connected to a wiring system with an equipment-grounding conductor.
- -- Make sure the supply voltage is the same as the rated luminaire voltage.
- -- Do not operate in ambient temperatures above those indicated on the luminaire nameplate.
- -- Avoid to use in environments containing sulfur, chlorine, or other halides, methyl acetate or ethyl acetate, cyanoacrylates, glycol ethers, formaldehyde or butadiene.

Installation

For high performance and long term reliability, the light should be installed in free air.

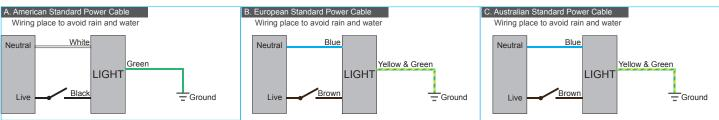
A. AYBM Bracket Mount

- 1. Tighten the NUT attached to the hanging ring to ensure the hanging ring is securely connected to the light fixture.
- 2. Hang the ring to the field supplied by the mounting hook or chain.
- 3. Wiring.(Connect supply wires to luminaire wire leads per the wiring diagram using methods that comply with all applicable codes.)



Wiring

- 1. Connect supply wires to luminaire wire leads per the wiring diagram using methods that comply with all applicable codes.
- 2. Turn power on.



Specification

AC Voltage	100~277V/200~480V	Power Frequency	50/60Hz
Working Temp.	-30~+60°C	Working Humidity	15%~90%RH
Storing Temp.	-40~+80°C	IP Rating	IP66

Installation and Maintenance Manual

Introduction

Using only the highest quality components, the Edge Series LED Light Fixture is designed for industrial applications where reliability and performance are critical as the bulb maintenance is difficult or impossible, not to mention the high cost.

Every component of the Edge Series LED Light Fixture has been carefully engineered to provide the most reliable performance and bring across many benefits of utilizing solid state lighting technology in industrial applications.

Edge Series LED Light Fixture is rated IP66, suitable for both indoor and outdoor use.

Product Features:

- Multiple choice of optical lenses
- Patented thermal management allows -30°C to 60°C ambient working temperature
- · System light efficacy 160~165 lm/W
- · 5 years warranty, up to 150,000 hours long life
- · Easy installation and maintenance

Warning

To avoid the risk of fire, explosion, or electric shock, this product should be installed, inspected, and maintained by a qualified electrician only, in accordance with all applicable electrical codes.

To avoid electric shock:

- -- Be certain electrical power is OFF before and during installation and maintenance.
- -- Luminaire must be connected to a wiring system with an equipment-grounding conductor.
- -- Make sure the supply voltage is the same as the rated luminaire voltage.
- -- Do not operate in ambient temperatures above those indicated on the luminaire nameplate.
- -- Avoid to use in environments containing sulfur, chlorine, or other halides, methyl acetate or ethyl acetate, cyanoacrylates, glycol ethers, formaldehyde or butadiene.

Installation

For high performance and long term reliability, the light should be installed in free air.

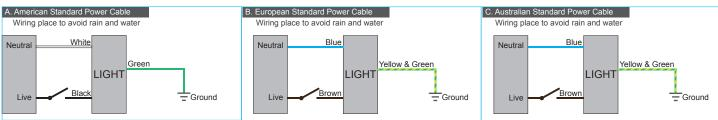
A. AYBM Bracket Mount

- 1. Tighten the NUT attached to the hanging ring to ensure the hanging ring is securely connected to the light fixture.
- 2. Hang the ring to the field supplied by the mounting hook or chain.
- 3. Wiring.(Connect supply wires to luminaire wire leads per the wiring diagram using methods that comply with all applicable codes.)



Wiring

- 1. Connect supply wires to luminaire wire leads per the wiring diagram using methods that comply with all applicable codes.
- 2. Turn power on.



Specification

AC Voltage	100~277V/200~480V	Power Frequency	50/60Hz
Working Temp.	-30~+60°C	Working Humidity	15%~90%RH
Storing Temp.	-40~+80°C	IP Rating	IP66

Installation and Maintenance Manual

Introduction

Using only the highest quality components, the Edge Series LED Light Fixture is designed for industrial applications where reliability and performance are critical as the bulb maintenance is difficult or impossible, not to mention the high cost.

Every component of the Edge Series LED Light Fixture has been carefully engineered to provide the most reliable performance and bring across many benefits of utilizing solid state lighting technology in industrial applications.

Edge Series LED Light Fixture is rated IP66, suitable for both indoor and outdoor use.

Product Features:

- Multiple choice of optical lenses
- Patented thermal management allows -30°C to 60°C ambient working temperature
- · System light efficacy 160~165 lm/W
- · 5 years warranty, up to 150,000 hours long life
- Easy installation and maintenance

Warning

To avoid the risk of fire, explosion, or electric shock, this product should be installed, inspected, and maintained by a qualified electrician only, in accordance with all applicable electrical codes.

To avoid electric shock:

- -- Be certain electrical power is OFF before and during installation and maintenance.
- -- Luminaire must be connected to a wiring system with an equipment-grounding conductor.
- -- Make sure the supply voltage is the same as the rated luminaire voltage.
- -- Do not operate in ambient temperatures above those indicated on the luminaire nameplate.
- -- Avoid to use in environments containing sulfur, chlorine, or other halides, methyl acetate or ethyl acetate, cyanoacrylates, glycol ethers, formaldehyde or butadiene.

Installation

For high performance and long term reliability, the light should be installed in free air.

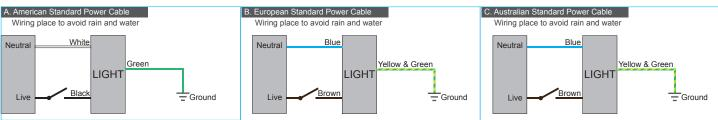
A. AYBM Bracket Mount

- 1. Tighten the NUT attached to the hanging ring to ensure the hanging ring is securely connected to the light fixture.
- 2. Hang the ring to the field supplied by the mounting hook or chain.
- 3. Wiring.(Connect supply wires to luminaire wire leads per the wiring diagram using methods that comply with all applicable codes.)



Wiring

- 1. Connect supply wires to luminaire wire leads per the wiring diagram using methods that comply with all applicable codes.
- 2. Turn power on.



Specification

AC Voltage	100~277V/200~480V	Power Frequency	50/60Hz
Working Temp.	-30~+60°C	Working Humidity	15%~90%RH
Storing Temp.	-40~+80°C	IP Rating	IP66